



# ViscoSense®3/3D

Viscosity Measurement & Control Systems Density Measurement enabling Mass Flow



WWW.VAF.NL



# Introduction

With decades of experience VAF Instruments is the worldwide market leader for in-line viscosity measurement and control systems. ViscoSense®3 and ViscoSense®3D are the latest innovative developments in a long history of outstanding viscosity sensors for fuel oil applications. In this most demanding environment of diesel engines on board ships and in land based power plants, VAF Instruments has proven itself with high quality products and a comprehensive and professional customer support.

#### Necessity of viscosity control

Most of the operating costs of a ship are fuel related. Therefore it is very important to use fuel in the most efficient way. A large variation in the quality and composition of fuel oil makes the behaviour of the fuel oil at higher temperatures difficult to predict. An optimal viscosity is needed for the best possible atomization of HFO in the engine, so the fuel will be burnt completely without remaining deposits. The measurement and control of the viscosity ensures an improved combustion efficiency, preventing engine damage and reducing cost of maintenance.

#### Mass flow measurement

In general fuel is bought in metric tonnes. Therefore, to be consistent, fuel consumption is more and more monitored in kilograms. Smart usage of (existing) VAF Instruments PD Flowmeters in the fuel system in combination with ViscoSense®3D enables mass flow measurement. In bunkering applications measurement of viscosity and density by ViscoSense®3D enables the detection of possible cappuccino effect.

#### Accuracy and reliability

ViscoSense®3(D) is a highly accurate viscosity sensor with a superior measuring principle. This patented measuring principle is based on a torsional vibration of a pendulum in liquid. The measured damping of this piezo-driven vibration is directly related to the viscosity, whilst frequency is related to the density. A built-in temperature sensor is used to measure the temperature at the same location where viscosity and density are measured. Due to the operating principle based on a torsional vibration, the measurement is insensitive to unwanted external influences. Flow velocity, flow direction and pulsations have no effect on the sensor operation. The robust sensor is designed to operate under the most difficult conditions in which faultless and stable viscosity and density measurements are required.

#### Cost-effective operation

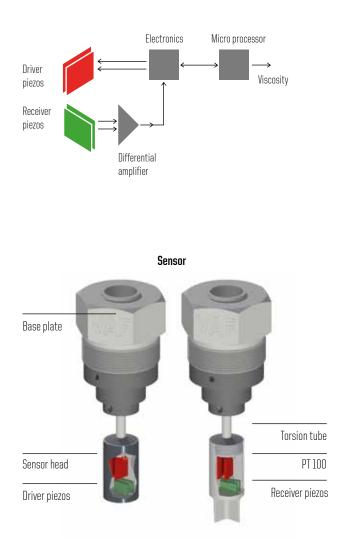
The ViscoSense®3(D) sensor is developed to measure viscosity and density without interruptions and with low operating costs. Since the sensor does not actually move, it is not subject to wear and therefore it ensures a long lifetime and a maintenance free operation. The surface of the pendulum (which has undergone special surface treatment to improve its non-stick performances) in combination with a smooth edged design makes the sensor highly insensitive to fouling and easy to clean. The sensor is calibrated for life and the accuracy will be kept without the necessity of re-calibration. Due to its compact design, the sensor is suitable for easy installation in any new or retrofit system.

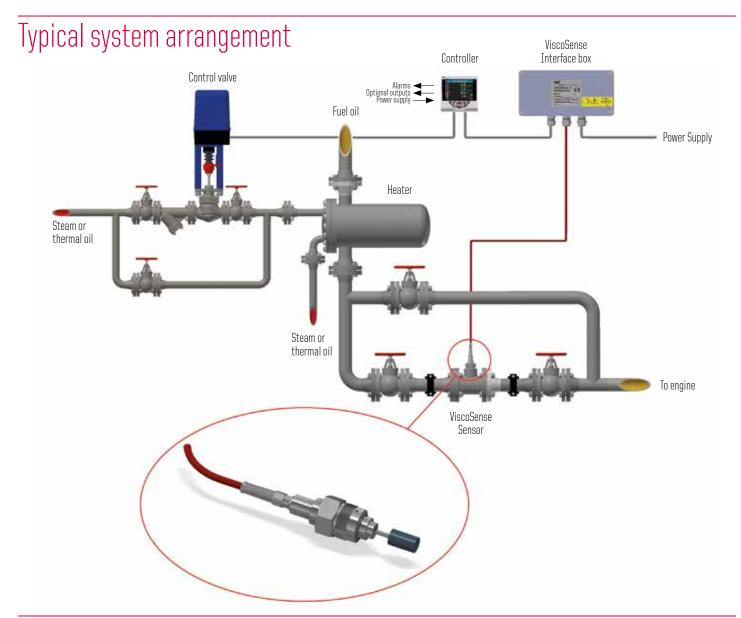
ViscoSense<sup>®</sup> is a registered trade mark of VAF Instruments.

# Principle of operation

The operating principle of the sensor is that of a torsion pendulum. The sensor consists of a stainless steel sensor head, attached to the base plate by means of a tubular torsion spring. In the head, one pair of piezo elements (driver piezos) actuates the pendulum at its torsional resonance frequency, while another pair of piezos detects the actual movement of the head. In a low viscosity medium, like air, the resonance frequency is in the range of 1600 Hz. In a high viscosity medium the movement of the head is damped by the liquid. Consequently, the resonance frequency slightly shifts towards lower frequencies, whilst the width of the resonance peak increases, which is a measure for the viscosity.

A ViscoSense®3D sensor head is equipped with a cross vane through which a small amount of fluid is increasing the mass moment of inertia. The frequency of the pendulum, which is dependent on the mass moment of inertia, is now directly related to the density of the fluid.





## Cost-effective solution

To enable mass flow measurement, only a small upgrade of your current system is required.



One ViscoSense®3D can be combined with one or multiple Flowmeters in the same fuel system, independent of configuration. Fuel consumption measurement by VAF Instruments' Positive Displacement Flowmeters in combination with density measurement by the ViscoSense®3D is a cost-effective solution that enables mass flow measurements with highest accuracy, reliability and repeatability.

### Features and benefits

As a result of the torsional vibration technique, the flow velocity has no effect on the measurement. External vibrations have no influence on the ViscoSense®3(D). In practice the smooth edged design of the sensor makes the system highly insensitive to fouling and easy to clean. In addition the closed-loop controlled torsional vibration principle is independent of ageing of piezo material, ensuring a long term stable and accurate measurement.

Features	Benefits	
Stable and accurate in-line measurement	Optimal burning efficiency and fuel consumption	
	Engine damage prevention and reduced maintenance	
Tanala al vibuation managemine aviagiale	Reliable under all circumstances	
Torsional vibration measuring principle	Not influenced by vibrations, flow velocity or dirt particles	
No montana manta	No preventive maintenance required	
No moving parts	Low operating costs	
Minimal load on components	No ageing and wear effects	
	No wear due to corrosion	
Stainless steel 316L pendulum	Durable	
Smooth edged pendulum	Insensitive to adherence	
Compact light-weight construction	Easy to install	
Calibrated for life	Long and trouble-free operation	
pe approval from all major classification authorities To be implemented directly on any ship without additio		



# Applications

ViscoSense®3/3D systems are used in a variety of systems such as:

#### Marine applications

In-line viscosity control is required when (ships) diesel engines or - burners are operated on (heavy) fuel oil, since there is a large variety in quality of this fuel. A correct viscosity ensures an optimal burning efficiency of the fuel, and therefore reduces operating and maintenance costs. Mass flow measurement enables to monitor fuel consumption in kilograms instead of litres. This can be realised by combining ViscoSense®3D density measurement with a positive displacement Flowmeter, which assures best possible accuracy.

#### Industrial applications

The ViscoSense®3 sensor is also suitable for the in-line measurement of viscoSity of many liquids in industrial applications. In addition, the ViscoSense®3D sensor is suitable for density measurement. Because individual applications need special attention please contact VAF Instruments for a tailor made solution.

# Options and accessories

#### FCM2 Flowcomputer

An FCM2 Flowcomputer can be used for visualization of mass flow measurements, when one or two PT2 Flowmeters are connected in combination with a ViscoSense®3D density sensor.



FCM2 Flowcomputer

# Technical specification

#### Sensor

Viscosity range	0-25/50 mPa.s (other ranges on request, max. 1000 mPa.s)	
Density range*	750-1100 g/l (standard, other ranges on request)	
Temperature range	0- 200°C	
Maximum operating temperature	180°C	
Temperature transmitter	smitter PT100 element	
Viscosity accuracy	± 2% instantaneous or 0,5 mPa.s	
Density accuracy*	± 0,1% instantaneous or 1 g/l	
emperature accuracy ± 1°C		
Sensor material	nsor material Stainless steel 316L / Ni-alloy*	
Coating material	Diamond Like Carbon (DLC)	
Protection class	IP65	
Cable lenght	5 m integrated	
Weight	l kg	

#### Interface box

Viscosity, density* and temperature output	Isolated active output 4-20 mA, current loop, max. load 400 $\Omega$		
Bus*	Modbus over TCP/IP: all measuring data		
Power supply	100-230 VAC, 50-60 Hz		
	(fluctuations should not exceed 10% of the nominal voltage)		
er consumption 6 Watt			
Response time	Depending on application		
Resolution	0,1 mPa.s and 1 g/l		
Ambient temperature	-20-55 °C		
Humidity range	0-95% RH		
Mounting	Wall mounting		
Installation category	I acc. IEC 1010-10		
Pollution degree	I acc. IEC 664		
Weight	2 kg		

\*ViscoSense®3D only



# Technical specification

#### Controller

General	Eully graphic display 1/" VCA TET with backlight	
	Fully graphic display ¼" VGA TFT with backlight	
Control strategy	Single channel or dual channel	
Input viscosity & temperature	4-20 mA	
Output control contacts	2 relays, 5A/240 VAC (standard) or analogue (optional)	
Output current	Galvanically isolated 4-20 mA for retransmission	
Alarm feature	Non-latching band alarm	
Scale range viscosity	0-25 mPa.s / 0-50 mPa.s (or as ordered)	
Scale range temperature	0-200° C	
Power supply	100-240 VAC, 48-62 Hz  (fluctuations should not exceed $\pm 10\%$ of the	
	nominal voltage)	
Power consumption	10 W	
Ambient temperature	0-55°C	
Operating humidity range	5-95% RH (non-condensing)	
Protection class	IP66/NEMA 4X (front only)	
Housing for panel mounting	anel mounting 96 x 96 mm	
Weight	0,5 kg	



Electronic controller

# Technical specification

#### Sensor housing

Material	Ductile iron		
Flange connections	Standard DN50 (2"), DIN, ANSI or JIS; other sizes on request		
Pressure rating	PN40		
Weight	10 kg		
Diameter	max. flow m3/h		
DN 50	20		
DN 65	34		
DN 80	51		
DN 100	80		



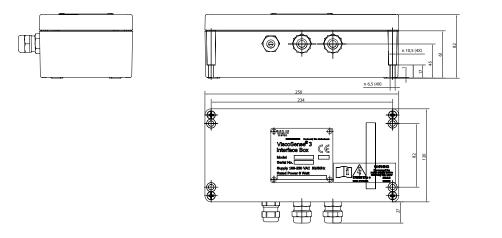
ViscoSense housing



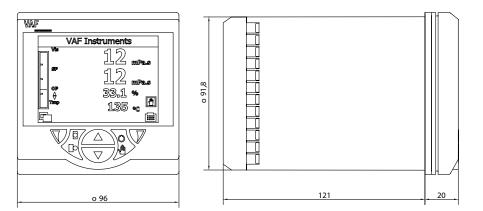
For Viscotherm replacement a retrofit housing is available. Please refer to Information Bulletin 732

## Dimensions

Interface box



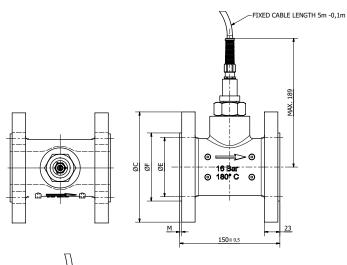
Controller

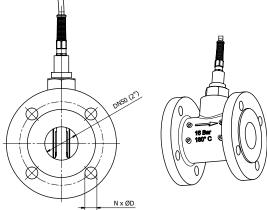


9

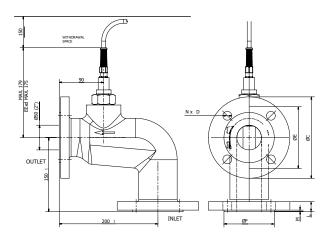
# Dimensions

Sensor housing





ViscoSense® housing



Sensor housing for Viscotherm replacement

# Quotation and ordering information

1.	Basic system designation:	ViscoSense®3 / ViscoSense®3D		
2.	Application:	⊖ Fuel viscosity and density n	neasurement	O Fuel viscosity control
		⊖Viscotherm retrofit		⊖ ViscoSense® retrofit
		○ Mass flow measurement (pl	ease consult factory)	⊖ Bunker receipt / supply (please consult factory)
3.	Viscosity range:	00-25	0-50	⊖ special:
4.	Viscosity reading [unit]:	⊖mPa.s	OcSt	
5.	Density range [g/l]:	○750-1100 (standard)	⊙ Other:	
6.	Temperature range [°C]:	00-100	0 0 - 200	
7.	Fluid type:	⊖ HFO	OMDO	
		⊂ MGO	⊙ Other:	
8.	Flow rate [m3/h]:			
9.	Nominal diameter of piping:			
10.	Flange type:	⊖DIN PN [bar]	⊖ ANSI [lbs]	o JIS [K]
11.	Optional extras:			
		O viscosity controller	0 remote indicator	
		O control valve		
		o flow computer / read-out fo	r mass flow (please consult factory)	
		⊂ inspection by classification	bureau, bureau name:	
Belo	ow information is only required whe	en 'control valve' is selected in que	stion 11.	
12.	Control valve:			
	actuation	⊖ electric (relay)	⊖ electric (analog)	
	medium	Osteam	O thermal oil	
	body material	O ductile iron	Osteel	
	flange connections	⊙ DIN PN [bar]	⊖ ANSI RF [lbs]	o JIS [K]
13.	Nominal diameter of piping:			
14.	Inlet pressure [bar]:			
15.	Nominal flow rate [for steam in kg/	h, liquids in m3/h]:		
16.	Allowable pressure drop across v	alve [max. 1 bar]:		
 17.	Specific gravity of medium [water=	=1 0].		

Please fill out this form and send it to sales@vaf.nl. We will reply with a quotation and ordering information for the requested product or solution a.s.a.p.

For further information see relevant Product Bulletins or www.vaf.nl

Name:

Place and date:



# VAF

VAF Instruments B.V. Vierlinghstraat 24, 3316 EL Dordrecht, The Netherlands P.O. Box 40, 3300 AA Dordrecht, The Netherlands T +31 78 618 3100 | info@vaf.nl | www.vaf.nl

Specifications subject to change without notice VAF Instruments B.V. is an ISO 9001 Certified Company Agents and distributors in more than 50 countries

